.....

(POSTE #32 HERE)

(POSTE #31 HERE)

©2013, 2017 BY MICHAEL FRIERMOOD

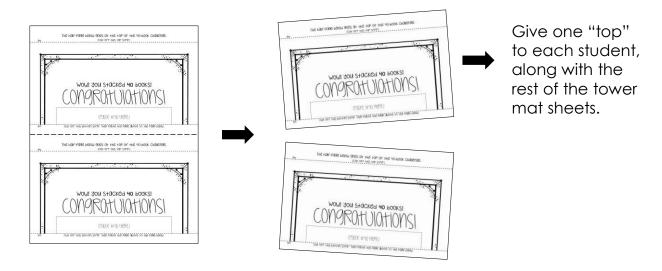
(POSTE #30 HERE)

Tower Mat


The following pages include:

- the top to the 40-book tower mat
- the top to the 30-book tower mat
- the top to the 20-book tower mat


Each "top" is formatted as a half-page, so there are two copies per sheet. I recommend simply chopping the chosen "top" sheet in half along the thick dashed line and let the students finish the rest of the cutting and pasting with the other tower mat pages.









The half-page below goes at the top of the 40-book challenge. (Cut off this top strip.)








The half-page below goes at the top of the 30-book challenge. (CU+ Off this top Strip.)

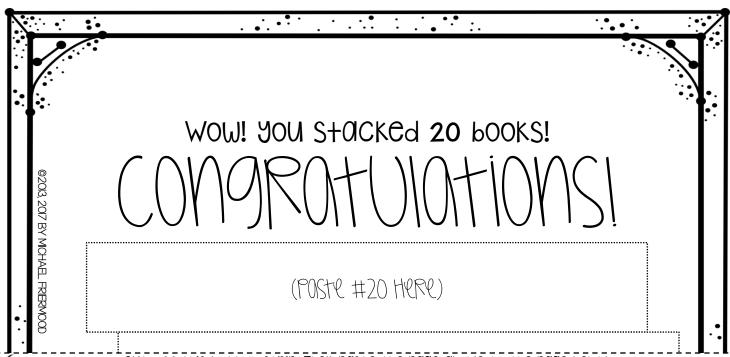


CUT OFF THIS bOTTOM STRIP. THEN PASTE THE PAGE ABOVE TO THE PAGE BEIOW.





The half-page below goes at the top of the 20-book Challenge. (Cut off this top strip.)



CUH OFF THIS BOTTOM STRIP. THEN PASTE THE PAGE ABOVE TO THE PAGE BEIOW.